

PANTAI SENTRAL PARK people | planet | priority



www.pantaisentralpark.com





Ground Floor, Wisma IJM, Jalan Yong Shook Lin, 46050 Petaling Jaya, Selangor Darul Ehsan, Malaysia Toll-Free: **1-800-880-456** | Email: **pspranger@ijm.com**

58 • Tenure of Land : 99 years (expiring 7 June 2106) • Re d Encumbrances: NIL • Expected Completion Date: Dece • Selling Price: RM 950,800 (Min) – RM 2,007,800 (Max) e of Land : 99

equired by the relevant authorities or developer's projections. For avoidance of doubt on the specifications, plea



INWOOD RESIDENCES

PANTAI SENTRAL PARK

Bringing life to ordinary spaces through the integration of

PEOPLE, PLANET& PRIORITY.

Natural Beauty on ONE Side, Urban Splendour on the Other

"This is our dream; to build a city amidst the forest."

- Dato Soam Heng Choon, CEO & Managing Director of IJM Land -

UPL AT

PANTAI SENTRAL PARK

people | planet | priority

Kuala Lumpur's ONE & ONLY Urban Forest City

Pantai Sentral Park is Kuala Lumpur's One and Only Urban Forest City, envisioned with PEOPLE, PLANET & PRIORITY as the core of its integrated development. Located next to a 200-acre forest of Bukit Kerinchi, Pantai Sentral Park has been designed to seamlessly blend into the forest to afford its residential and working community a privileged and balanced lifestyle of being at one with nature.

1+**1**

People — The community of Pantai Sentral Park will enjoy the standards of a first class society; surrounded by conveniences, amenities and a safe city environment.



The integrated city development will be achieved through elements of sustainability such as green features, commercial conveniences and business opportunities.



The site's green parcels and location next to a 200-acre forest will encapsulate a green lifestyle matched by no other in the city.

Immerse Yourself in a Natural Wonderland

The splendour of nature intertwines with humanity's ingenuity in a breathtaking tapestry of lush greenery and immaculate landscaping at Pantai Sentral Park.

1. Linear Forest Walk

Fringing the side of Pantai Sentral Park is a 1.5km linear forest walk, which directly connects the development with the 200-acre forest.

2. A Pedestrian Centered Township

Featuring immense landscapes, linear parks and all round streetscapes to foster pedestrian access and movement. The idea is to grant access to conveniences, amenities and work within a safe walking distance.

3. The Lake Arena

Man made body of water to serve as an aesthetic feature as well as to function as a retention pond. Populated by various species of fish and adorned with art pieces.







4. Green Connector

Between the residential and commercial parcels of Pantai Sentral Park are strategically placed green connectors which enable pedestrian usage and to promote an overall safe outdoor lifestyle.

5. A Safe City Environment

The overall landscape masterplan of Pantai Sentral Park adopts the Crime Prevention Through Environmental Design (CPTED) approach.

6. A Waterfront Lifestyle

As part of Pantai Sentral Park's alluring nature-centric environment, waterfront site where numerous activities like lakeside jogging, cycling and alfresco dining will be made available.

7. Central Park

A beautiful, tree-lined avenue that acts as the main connection between the development and the lush 200-acre forest reserve nearby.



A New GENERATION City in the Making



The Best of Both Worlds... And Beyond

Situated right next to a 200-acre forest yet conveniently connected to all the lifestyle amenities the city has to offer, Inwood Residences at Pantai Sentral Park truly lets you enjoy the best of both worlds. Built over 3.02 acres of prime real estate, Inwood Residences encompasses 211 lavish units spread over 38 resplendent levels. Residences are available in five versatile layouts measuring from 1,125 sq.ft. each, ensuring you have more than enough room for everything that matters to you in life. Speaking of space, every residence also comes with two to three parking bays for your convenience.

Natural Living, About It All



For an even more scenic experience, wile away the hours at the Sky Gardens on Level 16 and 25, as you soak in the panoramic view of the forest on one side, and the captivating cityscape on the other. Plus, explore our unique Enchanted Garden and discover your favourite spots amongst the beautiful themed landscape areas.

This is the perfect balance of nature and humanity, evolved.

This is Inwood Residences.







Be Enchanted by the Wonders of Nature

Inwood Residences comes with its very own Enchanted Garden, a delightfully landscaped park that's an amazing blend of man-made artistry and exuberant natural life. Reconnect with the essence of living in this spectacular environment that's naturally, and uncompromisingly, enchanting.



ENCHANTED GARDEN

Canopy Tree House



Climb up into the lush natural canopy and into your secret hiding place.

Children's Playground

(3)

4



Let your children play and grow in this wonderful active space.





Features and Facilities Pathwalk with Trellis
Open Lawn with Maze Path
Reflexology
Totem Plaza
Children's Playground
Canopy Treehouse
Giant Tree with Cocoon Tree House 8. Rock Water Fountain 9. Topiary Garden
10. Structural Super Tree II. Drop Off Area . 12. Guard House

Where you can, almost literally, get lost in nature.



Sky Garden: Level 25

living to greater heights. Our multi-tier, round-the-clock security features give you complete peace of mind, while our intelligently designed drop-off area ensures your passengers can come and go safely, in rain or shine. Our wonderfully landscaped parks and iconic Enchanted Garden, meanwhile, will renew your appreciation for

Sky Garden: Level 16 -

Podium Facilities: Level 3A-

A Spectacular View From The Clouds

At Inwood Residences, when we talk about a natural high, we mean it literally. Step out into scenic splendour on the 16th and 25th floor, complete with lush greenery and exquisite niches surrounded by nature. Our Sky Gardens provide you with a panoramic view that's truly the best of both worlds; on one side, the glittering lights of the skyscraping cityscape, and on the other, a refreshing perspective of a 200-acre forest.

It's the perfect place to relax with your family and friends, rekindle the spark of romance under the moonlight or simply take in the wondrous magnificence of nature, letting your spirit soar to greater heights.



City View

Sky Garden: Level 25

Forest View

Sky Garden: Level 16

Forest View

City View

Marine .

NAUN

Facilitating an Ideal Lifestyle

- 2.
- Jacuzzi 3.
- 4. 5.
- 6. 7.
- 8. Gym



Infinity Pool

Live life on the edge in this radiant pool that stretches out over the panoramic landscape.



Wading Pool Chill out with your little ones in this shallow crystal-clear pool.



Gymnasium Pull your weight and tone your body at this fully-equipped fitness centre.



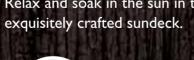
Barbeque Area Throw a party, organise a celebration or just assemble the family for an outdoor roast, night or day.



Half Basketball Court Sweat it out in this basketball court with your families.



Sunken Sundeck Relax and soak in the sun in this



6



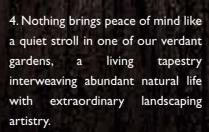
Children's Playground This one's for the children; let them have their fun while you have yours.



Whatever your interests, you're bound to find something to your liking on the facilities deck of Inwood Residences, which is equipped with a host of lifestyle facilities to fulfill every desire.

- Infinity Pool Sunken Sundeck Wading Pool Sitting Terrace Half Basketball Court Pool Deck
- 9. Games Room
- 10. Changing Room
- 11. Reading Room
- 12. Multipurpose/ Function Rooms
- 13. BBQ Area
- 14. Children's Playground





11 2 1


I. Immerse yourself in the best of both worlds, with all the conveniences of the modern city and all the beauty of nature at your disposal in one complete lifestyle.

(1)

(2)

2. As you soothe your body and wash away your daily stresses at our infinity pool, the spectacular panorama of the forest will help harmonise your emotions and give your spirits a lift.

3. Our exquisitely designed Sky Garden is the perfect place to soak in the warmth of the rising sun and the breathtaking panoramas, in all its naturally illuminated glory.



5. Look out over your balcony and breathe in the crisp, fresh air while gazing across the uninterrupted landscape, a wonderful masterpiece of man-made beauty and natural allure. 6. At Inwood Residences, when we say breathe easy, we really mean it. Each unit is specially designed for efficient natural ventilation and circulation of air, so you can be sure that what you breathe in, is life itself. 6

Inspired by Nature, Designed for You

Being located next to a pristine 200-acre forest has its merits; the inviting greenery, the crisp, fresh air, and of course, the stunning panorama all epitomise natural living at its best. Take in the glorious scenery from all primary spaces within your Inwood Residence unit; that's what the wide frontage is for. Additionally, every unit is orientated in either north or south, providing you a view of the cityscape or forest scenery, creating a harmonious tapestry of man-made and natural artistry.



Every unit orientated in either North or South direction Natural lighting and ventilation promotes energy savings and sustainability living.

8

Natural Lighting

Contra la

8

Enhanced Sustainable Living Design

Let there be light! Each Inwood Residences unit is designed with a shallow floor plate to maximise the penetration of natural lighting into its living spaces, which goes a long way in promoting energy efficiency and maximising energy savings. The large windows also aid in ensuring effective ventilation and circulation within the residences, thus enhancing health and paving the way for sustainable living that's close to Mother Nature.

Prime View

Good Ventilation

Unit 3A | Type A

FOREST VIEW

Built Up Size: 1,215 sq. ft

I. Entrance 2.Yard 3.A/C Ledge 4. Kitchen 5. Dining 6. Living 7. Balcony 8. Bath 2 9. Bedroom 3 10. Bedroom 2 II. Master Bedroom

12. Master Bath

Ed Ed Ed





CITY VIEW

Built Up Size: 1,125 sq. ft. I. Entrance 2.Yard 3.A/C Ledge 4. Kitchen 5. Dining 6. Living 7. Bath 2 8. Study 9. Bedroom 2 10. Study 11. Master Bedroom 12. Master Bath

Unit 6 | Type C FOREST VIEW Built Up Size: 1,660 sq. ft.



I. Entrance 2.A/C Ledge 3. Bath 4.Yard

Unit 6 | Type D FOREST VIEW Built Up Size: 1,965 sq. ft.



I. Entrance 2. A/C Ledge 3. Guest Bath 4. Guest Bedroom

Unit 2, 1, 5, 7 | Type B, B1, B2, B3

CITY VIEW

FOREST VIEW

Built Up Size: 1,235 sq. ft. I. Entrance 2. Utility 3. Yard 4. Kitchen 5. Dining 6. Living 7.A/C Ledge 8. Bath 2 9. Bedroom 3 10. Bedroom 2 II. Master Bedroom

12. Master Bath



Note : Type B, BI, B2 and B3 has the same built up size and internal layout. There are some differences in term of the windows opening.

5. Maid's room 6. Kitchen 7. Study 8. Dining

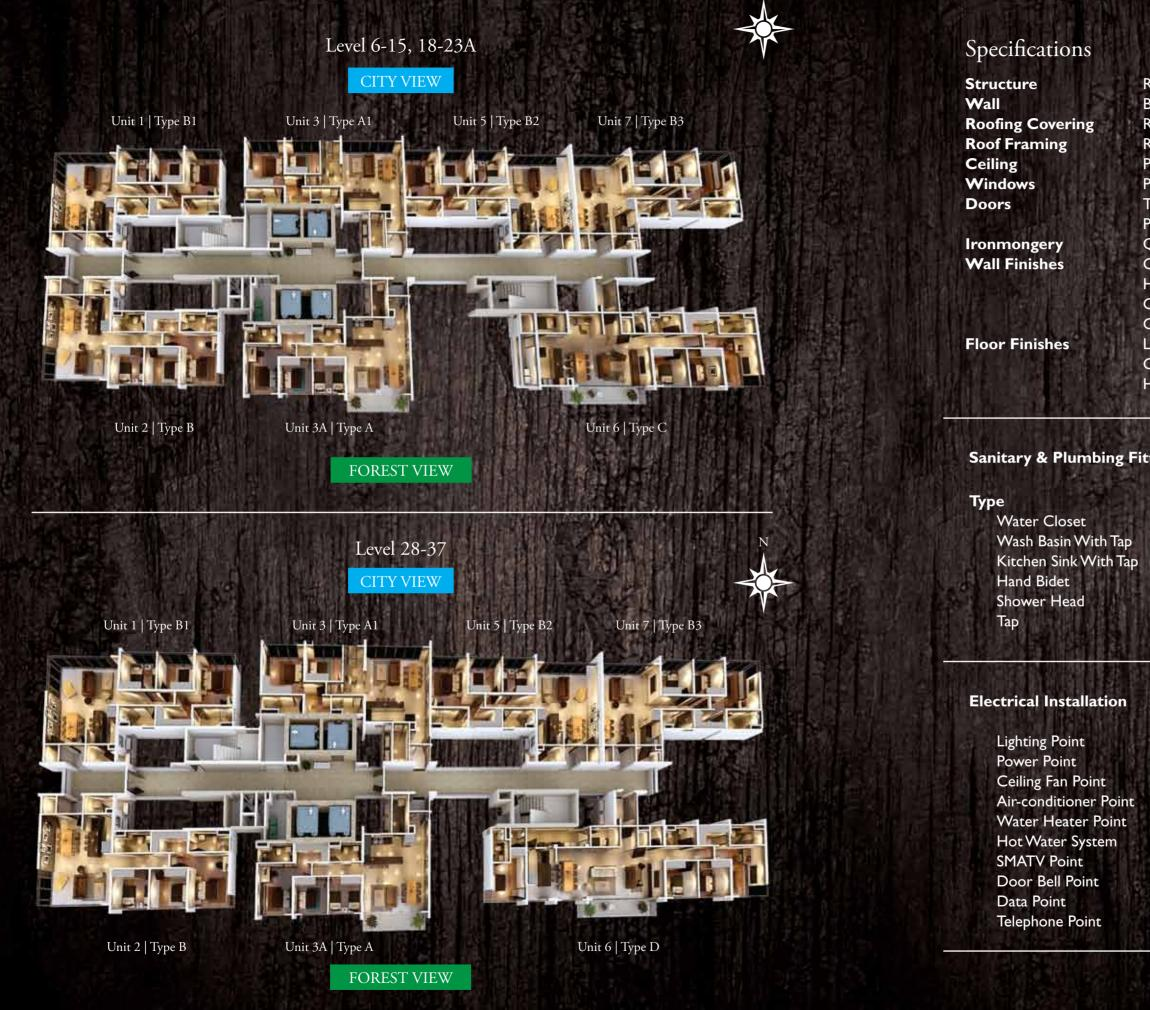
9. Utility 10. Bath 3 II. Living 12. Balcony 13. Bath 2 14. Bedroom 3 15. Bedroom 2 16. Master Bedroom 17. Master Bath

5. Bath 3 6.Wet Kitchen/Yard 7. Dry Kitchen 8. Dining

9. Maid's room 10. Utility II. Bath 3 12. Living

13. Family 14. Balcony 15. Bath 2 16. Bedroom 3 17. Bedroom 2 18. Master Bedroom 19. Master Bath

TYPICAL FLOOR PLAN LAYOUT




1월에 19일에 대한 19일에 대한 20일수 없는 다구 김 위원이가 만큼 가지 않는 것이라. 전 19일에 지하는 것이다.
Reinforced Concrete
Brick Wall / Reinforced Concrete Wall
Reinforced Concrete Flat Roof / Metal Deck Roof
Reinforced Concrete
Plasterboard & Paint / Skim Coat & Paint
Powder Coated Aluminium Framed Glass Window
Timber Door
Powder Coated Aluminium Framed Glass Door
Quality Locksets
Ceramic Tiles
Homogenous Tiles
Cement Render & Paint / Skim Coat & Paint
Cement Render & Weather Shield Paint / Skim Coat & Weather Shield Paint
Laminated Flooring
Ceramic Tiles
Homogenous Tiles
그래학이와 이상에 제공을 위한 지수는 위험이 되어야 가까? 이 문문에 지하는 것 같아요. 이 사람이 있는 것 않아요. 이 사람이 않아요. 이 사람이 있는 것 않아요. 이 사람이 있다. 이 사람이 있다. 이 사람이 있는 것 않아요. 이 사람이 있는 것 않아요. 이 사람이 있다. 이

4.0	12.2	
fΠ	ngs	
91	1.5 -	

Туре А	Туре А І	Туре В, ВІ, В2, В3	Туре С	Туре D
2	2 1	2	4	5
2	2	2	4	5
11月1日日			Helley	2
2	2	2	4	5
2	2	2 4 4	3	4
则如何 动语科		·····································		新国,有 代生
11111111111111111111111111111111111111				

Туре А	Туре А І	Type B, BI, B2, B3	Туре С	Туре D
23	22	22	29	36
22	23	22	26	28
5 5	4	5	5	6
5	5	5	6	6
Nil	Nil	Nil	명화 및 문화	
2	2	2	2	3
2	2	2	2	2
		여대하다지말		
2	2	2	2	2
2	2	2	2	2
高福 峻端				

Disclaimer: The information contained herein is subject to change without prior notification as may be required by the relevant authorities or developer's project consultant. Whilst every care is taken in providing this information, the owner, the developer and managers cannot be held responsible for any variations. For avoidance of doubt on the specifications, please refer to the Sale and Purchase Agreement.



While its forest setting is a far cry from the hustle and bustle of the city, Pantai Sentral Park is nonetheless thoughtfully located in the centre of Klang Valley's Golden Triangle, between the city centre, Bangsar and Petaling Jaya. It will be connected via future direct flyover from the New Pantai Expressway (NPE), and is linked to other major highways including the Federal Highway, LDP, KL-Putrajaya Expressway, MRR2 and trunks roads such as Jalan Kerinchi and Jalan Templer. Its accessibility is also likely to be boosted in the future with close proximity to the upcoming Circle Line MRT and other existing stations nearby.

Amenities & Facilities



- Garden International School - Mont' Kiara International School - University of Malaya - Alice Smith School

- Cititel Mid Valley

- Hilton Petaling Jaya

- Eastin Hotel

Education



Hotel



- Bukit Kiara Equestrian & Country Resort - Kuala Lumpur Golf & Country Club (KLGCC) - Taman Rimba Bukit Kerinchi - Hutan Pendidikan Bukit Gasing

JAYA **TO DAMANSARA/**

SHAH ALAM

PETALING

H Hospita

Jalan Bukit Angkasa

Universit

PANTAL HILL PARK





TO BANDAR SUNWAY/ SUBANG - Life Care Diagnostic Medical Centre

- International Specialist Eye Centre Malaysia

Highway/ Road

River

- Hilton Kuala Lumpur - Le Meridien Kuala Lumpur